

## **Technical Report**

Report Number C/20926/R02

Date 20 September 2010

### **Project**

The Laboratory Determination of The Airborne Sound Transmission of Various Single Door Sets and Panel Constructions

### **Prepared for**

Sentry International
Units 4, 5, 6
Parklands Business Centre
Stortford Road
Leaden Roding
Essex
CM6 1RB

By

**George Thomson** 



#### Sound Research Laboratories Limited

Specialist Consultants: Acoustics – BREEAM – Fire – Air leakage

#### Head Office & Laboratory:

Holbrook House, Little Waldingfield, Sudbury, Suffolk CO10 0TH Tel: +44(0)1787 247595 Fax: +44(0)1787 248420 e-mail:srl@soundresearch.co.uk

### 1.0 Summary

Tests have been done in SRL's Laboratory at Holbrook House, Sudbury, Suffolk, to determine the sound reduction index of various single door sets and plasterboard panel constructions in accordance with BS EN ISO 140-3:1995.

From these measurements the required results have been derived and are presented in both tabular and graphic form in Data Sheets 1 to 10

The results are given in 1/3rd octave bands over the frequency range 50Hz to 10kHz, which is beyond that required by the test standard. Measurements outside the standard frequency range are not UKAS accredited.

**George Thomson** 

Tester

For and on behalf of

Sound Research Laboratories Limited

Tel: 01787 247595

Email: gthomson@soundresearch.co.uk

**Trevor Hickman**Deputy Technical Manager

### **Contents**

- 1.0 Summary
- 2.0 **Details of Measurements**
- Description of Test 3.0
- Results 4.0

**Data Sheets** 1 to 10

**Drawings** 1 to 10

Appendix 1: **Test Procedure** 

Appendix 2: **Measurement Uncertainty** 

#### 2.0 Details of Measurements

#### 2.1 Location

Sound Research Laboratories Ltd

Holbrook House Little Waldingfield

Sudbury Suffolk CO10 OTH

#### 2.2 Test Dates

22 & 23 January 2010

### 2.3 Instrumentation and Apparatus Used

#### **Make Description Type**

E D I Microphone Multiplexer

Microphone Power Supply Unit

Norwegian Real Time Analyser 830 Electronics Rotating Microphone Boom 231

Brüel & Kjaer 12mm Condenser Microphones 4166

Windshields A0237

Pre Amplifiers 2639, 2669C

Microphone Calibrator 4231 Omnipower Sound Source 4296

Larson Davis 12mm Condenser Microphone 2560

SRL Power Amplifiers

Celestion Loudspeakers 100w

Douglas Curtis Rotating Microphone Boom

Thermo Hygro Temperature & Humidity Probe

TOA Graphic Equalizer E-1231

Power Amplifier DPA-800

C/20926/R02

### 2.4 References

BS EN ISO 140-3:1995 Laboratory measurement of airborne sound

insulation of building elements

BS EN ISO 717-1:1997 Rating of sound insulation in buildings and of

building elements. Airborne Sound Insulation.

#### 2.5 Personnel Present

Chris Houchen Sentry International

Bob Williamson Associates

### 3.0 Description of Test

### 3.1 Description of Sample

Various single timber door sets, approx 2068mm high x 882mm wide were tested.

See Drawings 1 to 10 for sample descriptions.

All samples weighed on site by SRL.

Sampling plan: Enough for test only.

Sample condition: New

Details supplied by: Sentry International

Sample installed by: Sentry International

### 3.2 Sample Delivery date

22 October 2009

#### 3.3 Test Procedures

The doors were tested using either a combination of seals or caulking. Where caulking was used a dense acoustic putty was applied between the frame and door edge to cover the seal area.

The sample was mounted/located and tested in accordance with the relevant standard. The method and procedure is described in Appendix 1.

C/20926/R02

### 4.0 Results

The results of the measurements and subsequent analysis are given in Data Sheets 1 to 10 and summarised below.

Results relate only to the items tested.

SRL Test No.	Description in Brief	R <sub>w</sub> (C;C <sub>tr</sub> )
2	44mm Sentry ProLite Timber Door, fully caulked both sides with Arboseal	29 (-1;-3)
3	44mm Sentry ProLite Timber Door with seals. Head & Jambs - Triple Fin Seal. Threshold - Halspan Dropseal	25 (0;-1)
5	44mm Sentry ProLite Timber Door with seals adjusted. Head & Jambs - Triple Fin Seal. Threshold - Halspan Dropseal	25 (-1;-2)
6	44mm Sentry ProLite Timber Door with seals adjusted. Head & Jambs - Triple Fin Seal. Threshold - Halspan Dropseal with timber stop & Triple Fin Seal added	25 (0;-1)
7	44mm Sentry ProLite Timber Door with glazing ESG 14mm thick Pyro 630 (600x800mm). Fully caulked	32 (-1;-5)
8	44mm Sentry ProLite Timber Door with glazing ESG 14mm thick Pyro 630 (600x800mm). Head & Jambs - Halspan Triple Fin Seal. Threshold - Halspan Dropseal	25 (0;-1)
9	44mm Sentry ProLite Timber Door with glazing ESG 14mm thick Pyro 630 (600x800mm) with seals adjusted. Head & Jambs - Halspan Triple Fin Seal. Threshold - Halspan Dropseal	28 (-1;-3)
10	44mm Sentry ProLite Timber Door with glazing ESG 14mm thick Pyro 630 (600x800mm). Head & Jambs _ Halspan Triple Fin Seal. Threshold - Halspan Dropseal with additional timber stop & Triple Fin Seal added to Threshold	29 (-1;-3)
31	Metal frame with Sentry ProLite Timber Door. Fully caulked	29 (0;-2)
32	Metal frame with Sentry ProLite Timber Door. Head & Jambs - standard Rema gasket in stop Threshold - caulked	25 (0;-1)

Find of Toyd	
End of Text	

#### Data Sheet 1

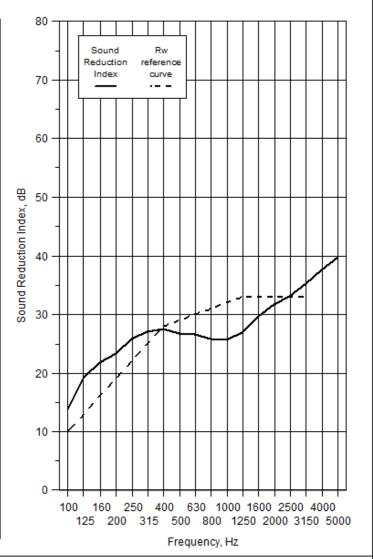
Test Number : Air temperature: 14.3 °C 2 Client: Sentry International Air humidity: 77 % Test Date: 22/10/2009 Receiving room volume 300 m3 Sample height: 2.068 m 115 m3 Source room volume: Sample width: 0.882 m 15.3 kg/m2 Sample weight:

Product

**Identification:** 44mm Sentry ProLite Timber Door

Fully Caulked both sides with Arboseal

	Sound	
Freq	Reduction	
f	Index, dB	
Hz	1/3 Oct	1/1 Oct
50+	13.8	
63+	15.2	14.2
80+	13.6	
100	13.9	
125	19.3	17.1
160	21.9	
200	23.4	
250	25.9	25.2
315	27.1	
400	27.6	
500	26.8	27.1
630	26.7	1
800	25.9	
1000	25.7	26.2
1250	27.0	1
1600	29.7	
2000	31.8	31.3
2500	33.2	<u> </u>
3150	35.4	
4000	37.7	37.3
5000	39.9	]
6300+	42.4	
+0008	41.8	40.9
10000+	39.1 *	
Average		
100-3150	26.3	



Rating according to BS EN ISO 717-1:1997

Rw(C;Ctr)= 29 (-1;-3) dB

Notes \* designates measurement corrected for background

# designates limit of measurement due to background

+ designates frequency beyond standard and not UKAS accredited

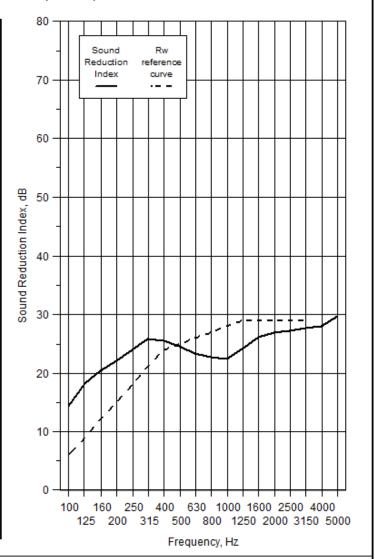
#### Data Sheet 2

Test Number: Air temperature: 14.3 °C 3 Client: Sentry International Air humidity: 77 % Test Date: 22/10/2009 Receiving room volume 300 m3 2.068 m Sample height: Source room volume: 115 m3 Sample width: 0.882 m Sample weight: 15.3 kg/m2

Product 44mm Sentry ProLite Timber Door with seals

Identification: Head & Jambs - Triple Fin Seal Threshold - Halspan Dropseal

	Sound	
Freq	Reduction	
f	Index, dB	
Hz		1/1 Oct
50+	11.3	
63+	15.2	13.3
80+	14.5	
100	14.4	
125	18.3	17.0
160	20.5	
200	22.2	
250	24.0	23.7
315	25.8	
400	25.6	
500	24.6	24.4
630	23.4	1
800	22.8	
1000	22.4	23.1
1250	24.1	1
1600	26.2	
2000	26.9	26.7
2500	27.2	1
3150	27.7	
4000	28.0	28.4
5000	29.7	1
6300+	32.1	
8000+	32.7	32.8
10000+	33.8	
Average		
100-3150	23.5	



Rating according to BS EN ISO 717-1:1997

Rw(C;Ctr)= 25 (0;-1) dB

Notes \* designates measurement corrected for background

# designates limit of measurement due to background

+ designates frequency beyond standard and not UKAS accredited

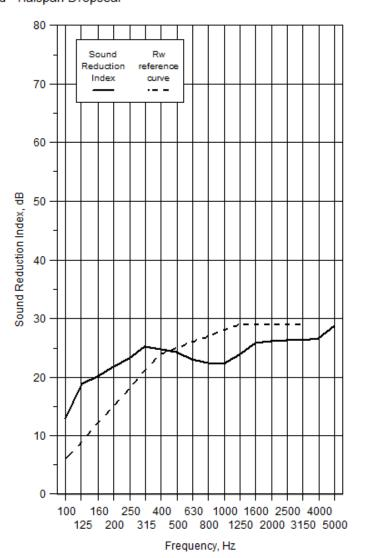
#### Data Sheet 3

Test Number: Air temperature: 15.8 °C 5 Client: Sentry International Air humidity: 69 % Test Date: 23/10/2009 Receiving room volume 300 m3 2.068 m Sample height: Source room volume: 115 m3 Sample width: 0.882 m Sample weight: 15.3 kg/m2

Product 44mm Sentry ProLite Timber Door with seals adjusted

Identification: Head & Jambs - Triple Fin Seal Threshold - Halspan Dropseal

	Sound	
Freq	Reduction	
f	Index, dB	
Hz	1/3 Oct	1/1 Oct
50+	12.9	
63+	15.6	14.0
80+	13.9	
100	13.0	
125	18.9	16.2
160	20.1	
200	21.8	
250	23.3	23.2
315	25.2	
400	24.7	
500	24.3	23.9
630	23.0	]
800	22.4	
1000	22.3	22.8
1250	23.8	
1600	25.8	
2000	26.1	26.1
2500	26.4	
3150	26.4	
4000	26.6	27.2
5000	28.8	
6300+	31.5	
+0008	31.9	32.2
10000+	33.2	
Average		
100-3150	23.0	



Rating according to BS EN ISO 717-1:1997

Rw(C;Ctr)= 25 (-1;-2) dB

Notes \* designates measurement corrected for background

- # designates limit of measurement due to background
- + designates frequency beyond standard and not UKAS accredited

#### Data Sheet 4

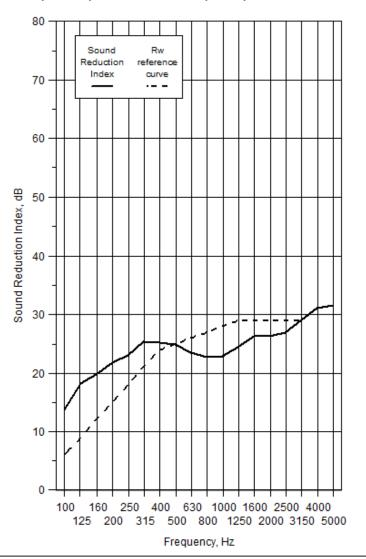
Test Number: Air temperature: 14.3 °C Client: Sentry International Air humidity: 77 % Test Date: 23/10/2009 Receiving room volume 300 m3 2.068 m Sample height: Source room volume: 115 m3 Sample width: 0.882 m Sample weight: 15.3 kg/m2

Product 44mm Sentry ProLite Timber Door with seals adjusted

Identification: Head & Jambs - Triple Fin Seal

Threshold - Halspan Dropseal with timber stop & Triple Fin Seal added

	Sound	
Freq	Reduction	
f	Index,	dB
Hz	1/3 Oct	1/1 Oct
50+	13.7	
63+	15.7	14.9
80+	15.6	
100	13.8	
125	18.3	16.5
160	19.8	
200	21.8	
250	23.1	23.2
315	25.4	
400	25.2	
500	24.9	24.5
630	23.5	1
800	22.8	
1000	22.9	23.4
1250	24.5	1
1600	26.3	
2000	26.4	26.6
2500	27.0	1
3150	29.2	
4000	31.1	30.5
5000	31.6	1
6300+	32.7	
+0008	32.9	33.2
10000+	34.0	1
Average		
100-3150	23.4	



Rating according to BS EN ISO 717-1:1997

Rw(C;Ctr)= 25 (0;-1) dB

Notes \* designates measurement corrected for background

# designates limit of measurement due to background

+ designates frequency beyond standard and not UKAS accredited

#### Data Sheet 5

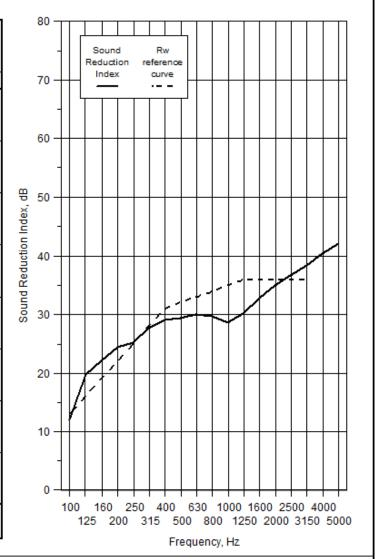
Test Number : Air temperature: 14.3 °C Sentry International Client: Air humidity: 77 % Test Date: 23/10/2009 Receiving room volume 300 m3 2.068 m Source room volume: Sample height: 115 m3 Sample width: 0.882 m Sample weight: 20.7 kg/m2

Product 44mm Sentry ProLite Timber Door with glazing ESG 14mm thick

Identification: Pyro 630 (600x800mm)

Fully caulked

	0	- d
	Sound	
Freq	Reduction	
f	Index,	
Hz	1/3 Oct	1/1 Oct
50+	22.2	
63+	20.5	17.6
80+	14.3	
100	12.0	
125	19.8	15.8
160	22.2	
200	24.4	
250	25.3	25.6
315	27.7	
400	29.2	
500	29.4	29.6
630	30.1	
800	29.8	
1000	28.7	29.5
1250	30.2	
1600	32.9	
2000	35.1	34.6
2500	36.7	
3150	38.4	
4000	40.4	40.0
5000	42.2	
6300+	44.4	
8000+	43.7	42.6
10000+	40.7 *	
Average		
100-3150	28.2	



Rating according to BS EN ISO 717-1:1997

Rw(C;Ctr)= 32 (-1;-5) dB

Notes \* designates measurement corrected for background

# designates limit of measurement due to background

+ designates frequency beyond standard and not UKAS accredited

#### Data Sheet 6

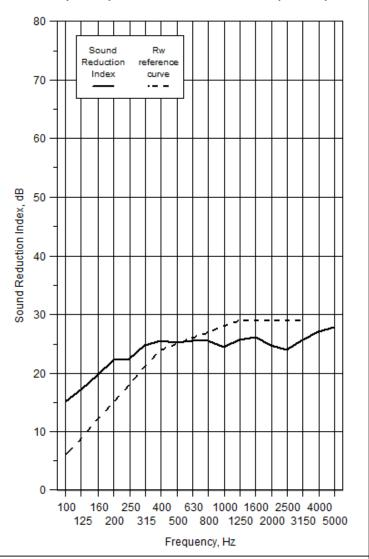
Test Number: Air temperature: 14.3 °C Client: Sentry International Air humidity: 77 % Test Date: 23/10/2009 Receiving room volume 300 m3 2.068 m Sample height: Source room volume: 115 m3 Sample width: 0.882 m Sample weight: 20.7 kg/m2

Product 44mm Sentry ProLite Timber Door with glazing ESG 14mm thick

Identification: Pyro 630 (600x800mm) with seals

Head & Jambs - Halspan Triple Fin Seal, Threshold - Halspan Dropseal

	Sound	
Freq	Reduction	
f	Index,	
Hz	1/3 Oct	1/1 Oct
50+	17.7	
63+	18.1	16.9
<del>8</del> 0+	15.5	
100	15.1	
125	17.3	17.0
160	19.7	
200	22.3	
250	22.4	23.0
315	24.7	
400	25.6	
500	25.3	25.5
630	25.6	]
800	25.6	
1000	24.4	25.2
1250	25.7	]
1600	26.2	
2000	24.7	24.9
2500	24.0	]
3150	25.7	
4000	27.1	26.8
5000	27.9	
6300+	27.6	
+0008	27.2	28.1
10000+	30.2	
Average		
100-3150	23.4	



Rating according to BS EN ISO 717-1:1997

Rw(C;Ctr)= 25 (0;-1) dB

Notes \* designates measurement corrected for background

# designates limit of measurement due to background

+ designates frequency beyond standard and not UKAS accredited

#### Data Sheet 7

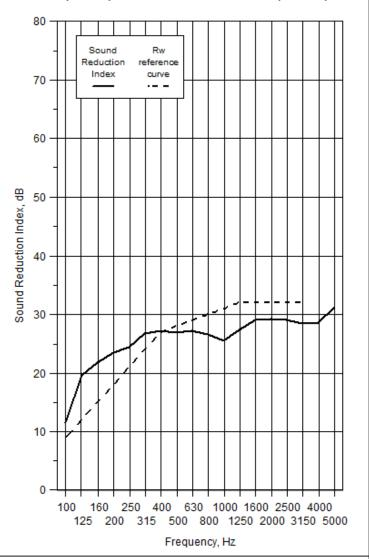
Test Number: Air temperature: 14.3 °C Client: Sentry International Air humidity: 77 % Test Date: 23/10/2009 Receiving room volume 300 m3 2.068 m Sample height: Source room volume: 115 m3 Sample width: 0.882 m Sample weight: 20.7 kg/m2

Product 44mm Sentry ProLite Timber Door with glazing ESG 14mm thick

Identification: Pyro 630 (600x800mm) with seals adjusted

Head & Jambs - Halspan Triple Fin Seal, Threshold - Halspan Dropseal

	Sound	
Freq	Reduction	
f	Index	, dB
Hz	1/3 Oct	1/1 Oct
50+	19.3	
63+	15.2	13.2
80+	10.0	
100	11.6	
125	19.6	15.4
160	21.8	
200	23.6	
250	24.5	24.8
315	26.8	
400	27.3	
500	26.9	27.1
630	27.2	]
800	26.6	
1000	25.6	26.4
1250	27.4	
1600	29.2	
2000	29.3	29.2
2500	29.2	<u> </u>
3150	28.5	
4000	28.7	29.3
5000	31.3	
6300+	34.8	
+0008	34.9	34.3
10000+	33.3	
Average		
100-3150	25.3	



Rating according to BS EN ISO 717-1:1997

Rw(C;Ctr)= 28 (-1;-3) dB

Notes \* designates measurement corrected for background

- # designates limit of measurement due to background
- + designates frequency beyond standard and not UKAS accredited

## S R L

#### Data Sheet 8

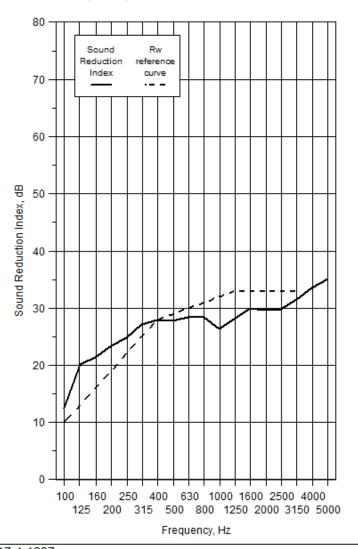
Test Number: 10 Air temperature: 14.3 °C Client: Sentry International Air humidity: 77 % Test Date: 23/10/2009 Receiving room volume 300 m3 115 m3 Sample height: 2.068 m Source room volume: Sample width: 0.882 m Sample weight: 20.7 kg/m2

Product 44mm Sentry ProLite Timber Door with glazing ESG 14mm thick

Identification: Pyro 630 (600x800mm)

> Head & Jambs - Halspan Triple Fin Seal, Threshold - Halspan Dropseal with additional timber stop & Triple Fin Seal added to Threshold

	Sound	
Freq	Reduction	
f	Index,	dB
Hz	1/3 Oct	1/1 Oct
50+	19.9	
63+	20.0	14.7
80+	10.9	
100	12.5	
125	20.2	16.2
160	21.5	
200	23.5	
250	24.8	24.9
315	27.2	
400	28.0	
500	27.9	28.1
630	28.5	
800	28.4	
1000	26.5	27.6
1250	28.1	
1600	30.0	
2000	29.7	29.8
2500	29.8	
3150	31.6	
4000	33.6	33.2
5000	35.1	
6300+	37.3	
8000+	37.2	37.2
10000+	37.1 *	
Average		
100-3150	26.1	



Rating according to BS EN ISO 717-1:1997

Rw(C;Ctr)= 29 (-1;-3) dB

Notes \* designates measurement corrected for background

- # designates limit of measurement due to background
- + designates frequency beyond standard and not UKAS accredited

## S R L

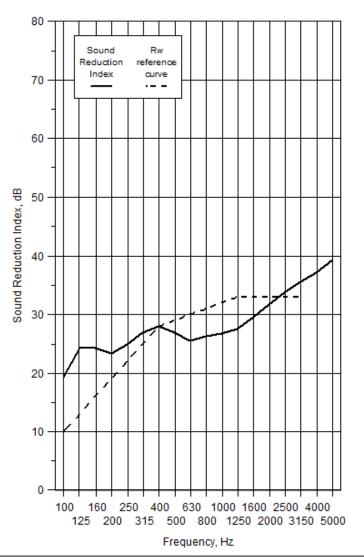
#### Data Sheet 9

Test Number: Air temperature: 13.7 °C 31 Client: Sentry International Air humidity: 58 % Test Date: 04/11/2009 Receiving room volume 300 m3 2.068 m Sample height: Source room volume: 115 m3 Sample width: 0.882 m Sample weight: 15.3 kg/m2

Product Metal frame with Sentry ProLite Timber Door

Identification: Fully caulked

	Sound		
Freq	Reduc	Reduction	
f	Index		
Hz	1/3 Oct	1/1 Oct	
50+	17.0		
63+	12.9	14.0	
80+	13.0		
100	19.4		
125	24.3	22.0	
160	24.3		
200	23.4		
250	24.9	24.8	
315	26.9		
400	28.1		
500	27.0	26.8	
630	25.6	1	
800	26.3		
1000	26.8	26.9	
1250	27.5		
1600	29.6		
2000	31.7	31.4	
2500	33.8	<u></u>	
3150	35.6		
4000	37.2	37.1	
5000	39.4	]	
6300+	41.5		
+0008	40.5	40.6	
10000+	39.8		
Average			
100-3150	27.2		



Rating according to BS EN ISO 717-1:1997

Rw(C;Ctr)= 29 (0;-2) dB

Notes \* designates measurement corrected for background

- # designates limit of measurement due to background
- + designates frequency beyond standard and not UKAS accredited

C/20926/R02

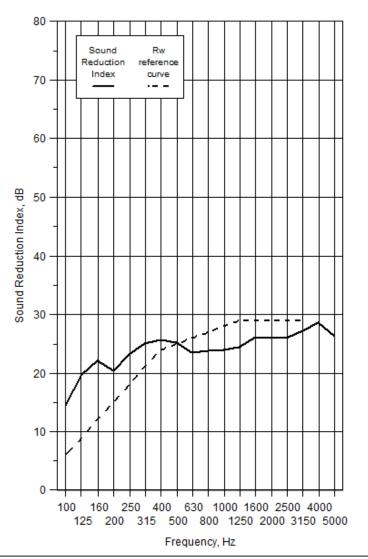
#### Data Sheet 10

Test Number: Air temperature: 13.7 °C 32 Client: Sentry International Air humidity: 58 % Test Date: 04/11/2009 Receiving room volume 300 m3 2.068 m Sample height: Source room volume: 115 m3 Sample width: 0.882 m Sample weight: 15.3 kg/m2

Product Metal frame with Sentry ProLite Timber Door Identification: Head & Jambs - Standard Rema gasket in stop

Threshold - Caulked

	Sou	nd
Freq	Reduction	
f	Index, dB	
Hz	1/3 Oct	1/1 Oct
50+	13.0	
63+	13.6	13.7
80+	14.6	1
100	14.5	
125	19.8	17.6
160	22.2	]
200	20.4	
250	23.3	22.5
315	25.1	
400	25.7	
500	25.3	24.8
630	23.6	]
800	23.8	
1000	24.0	24.1
1250	24.5	
1600	26.1	
2000	26.0	26.0
2500	26.0	
3150	27.2	
4000	28.7	27.3
5000	26.4	
6300+	28.6	
+0008	29.0	29.2
10000+	30.3	
Average		
100-3150	23.6	

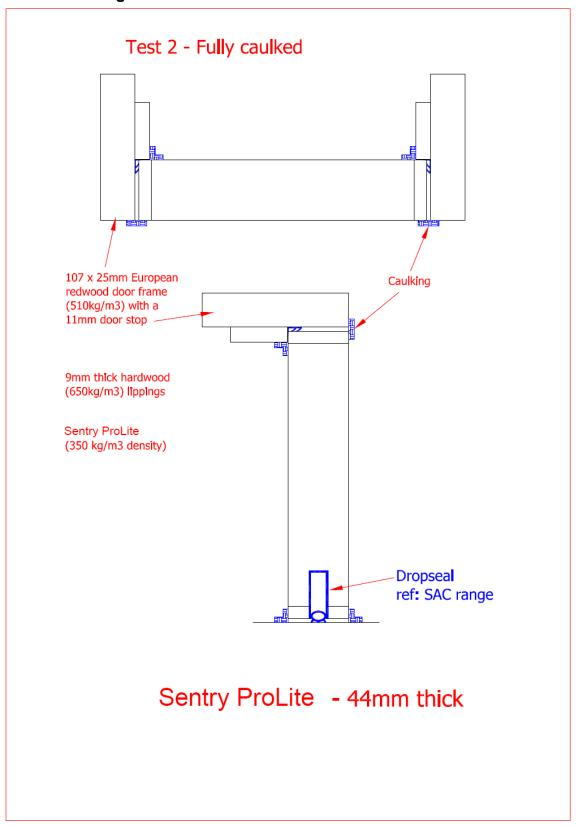


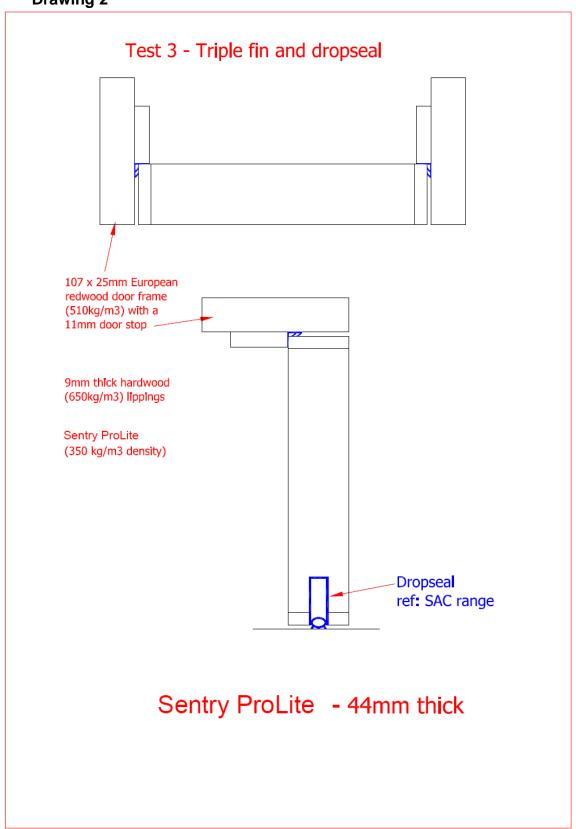
Rating according to BS EN ISO 717-1:1997

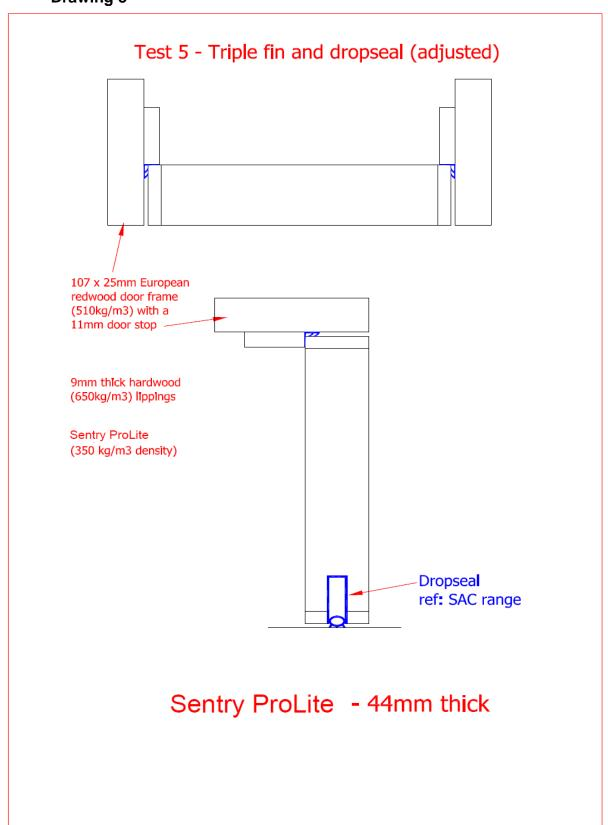
Rw(C;Ctr)= 25 (0;-1) dB

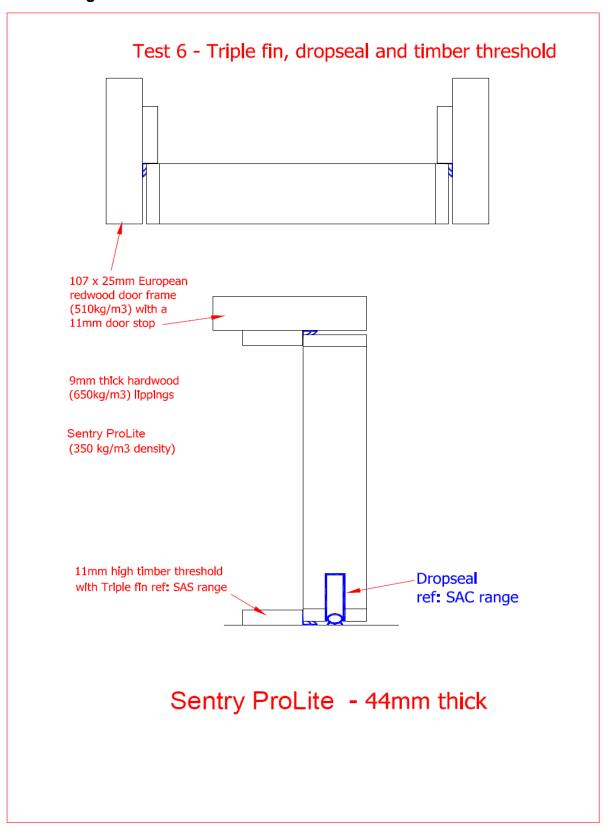
Notes \* designates measurement corrected for background

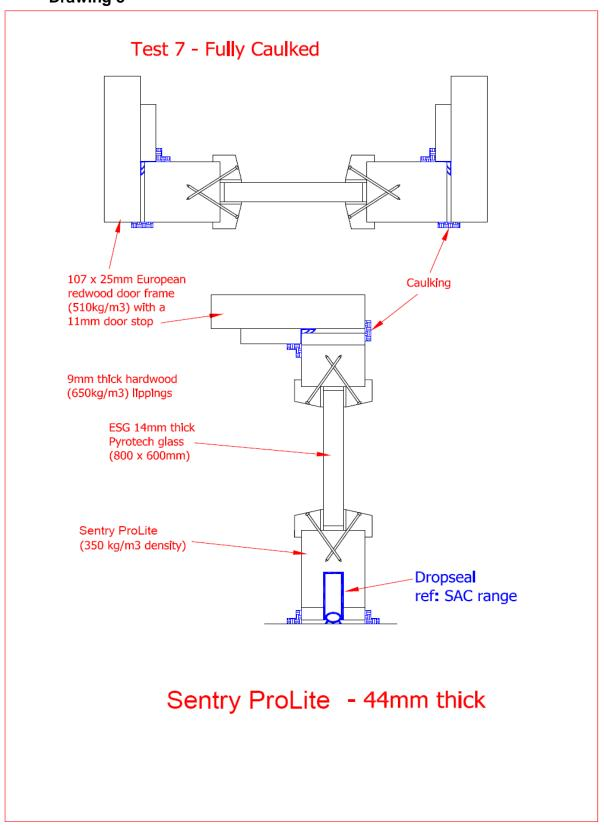
- # designates limit of measurement due to background
- + designates frequency beyond standard and not UKAS accredited

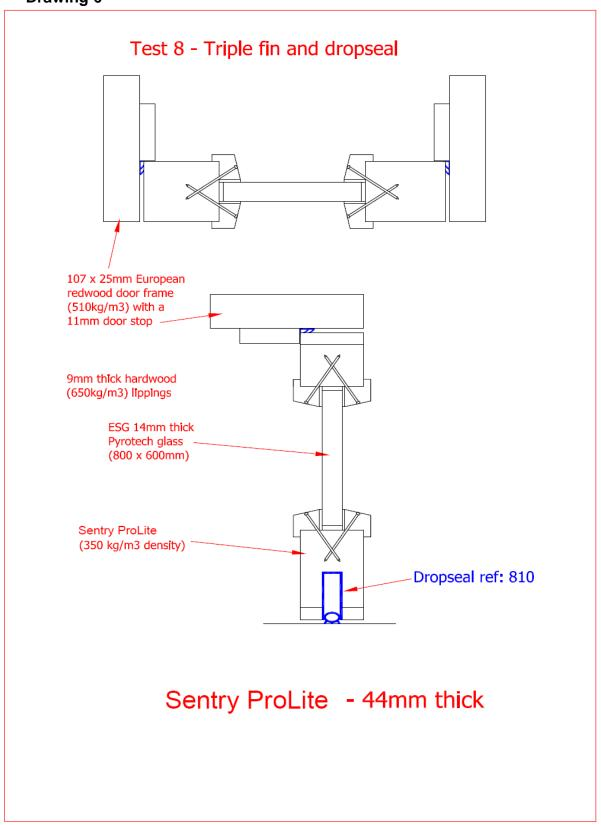


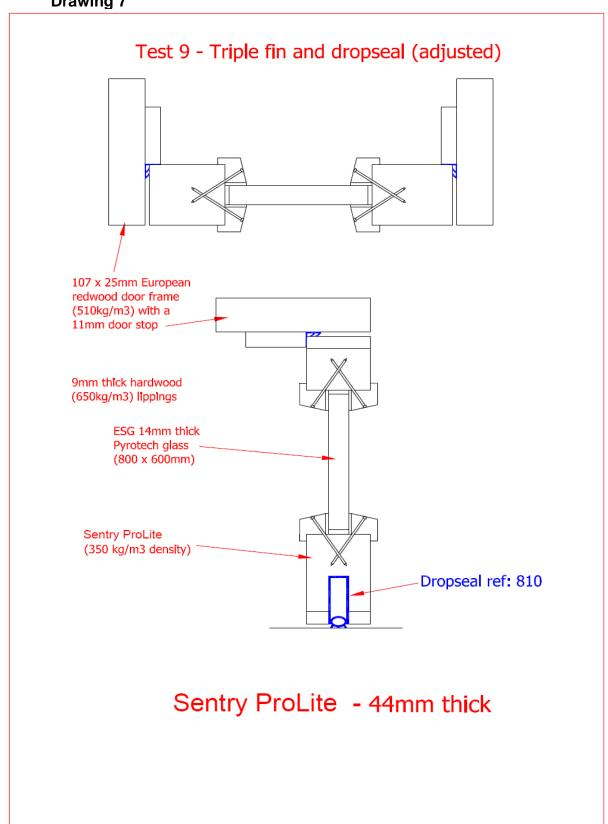


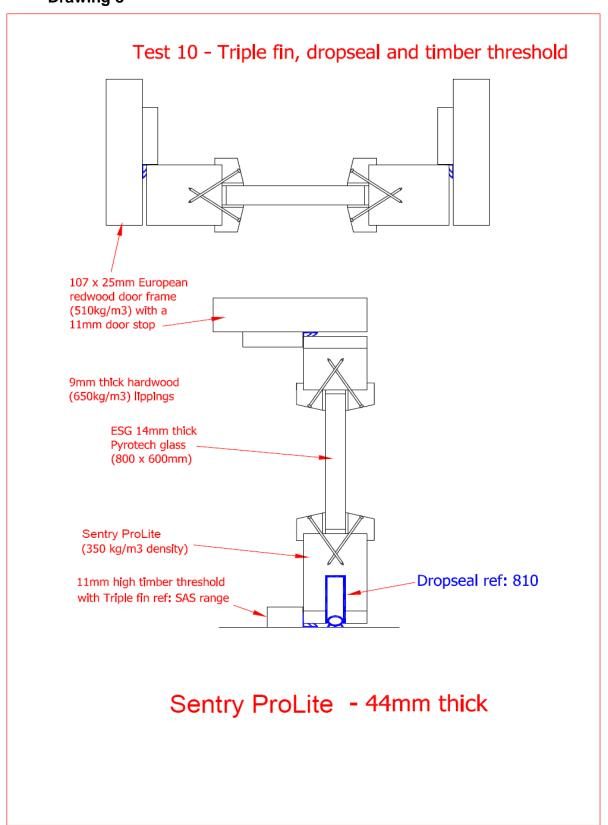


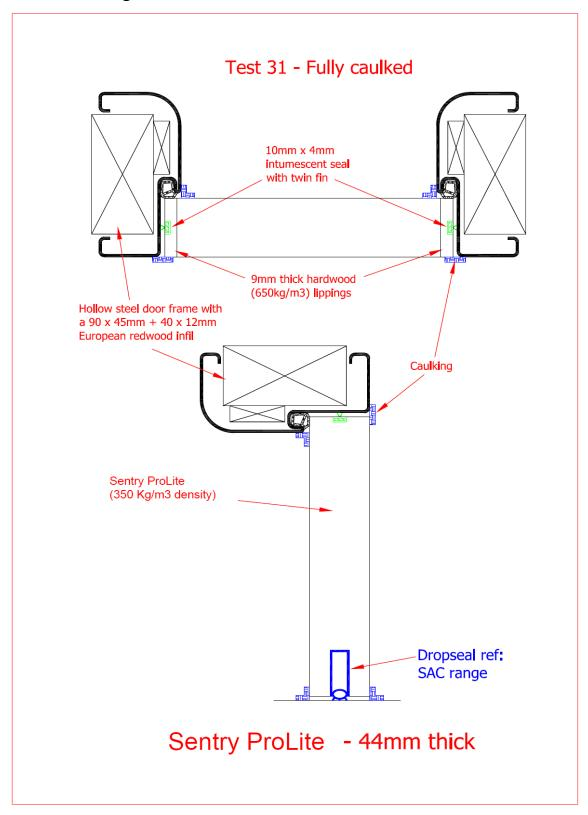


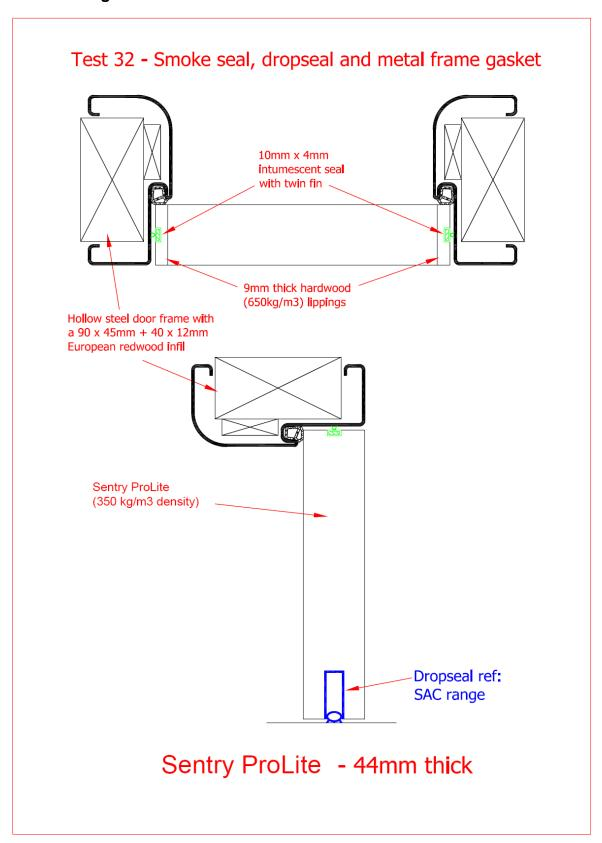












### Appendix 1

#### **Test Procedure**

### Measurement of Sound Transmission in accordance with BS EN ISO 140-3: 1995 - TP15

In the laboratory, airborne sound transmission is determined from the difference in sound pressure levels measured across a test sample installed between two reverberant rooms. The difference in measured sound pressure levels is corrected for the amount of absorption in the receiving room. The test is done under conditions which restrict the transmission of sound by paths other than directly through the sample. The source sound field is randomly incident on the sample.

The test sample is located and sealed in an aperture within the brick dividing wall between the two rectangular reverberant (i.e. acoustically "live") room, both of which are constructed from 215mm brick with reinforced concrete floors and roofs. The brick wall has dimensions of 4.8m wide x 3.1m high and 550mm nominal thickness and forms the whole of the common area between the two rooms.

One of the rooms is used as the receiving room and has a volume of 300 cubic metres. It is isolated from the surrounding structure and the adjoining room by the use of resilient mountings and seals ensuring good acoustic isolation. The adjoining source room has a volume of 115 cubic metres.

Broad band noise is produced in the source room from an electronic generator, power amplifier and loudspeaker. The resulting sound pressure levels in both rooms are sampled using a microphone mounted on an oscillating boom and connected to a real time analyser. The signal is filtered into one third octave band widths, integrated and averaged. The value obtained at each frequency is known as the average sound pressure level for either the source or the receiving room. The change in level across the test sample is termed the sound pressure level difference, i.e.

$$D = L_1 - L_2$$

where

D is the equivalent Sound Pressure level difference in dB

L<sub>1</sub> is the equivalent Sound Pressure level in the source room in dB

 $L_2\,$  is the equivalent Sound Pressure level in the receiving room in dB

The Sound Reduction Index (R) also known by the American terminology Sound Transmission Loss, is defined as the number of decibels by which sound energy randomly incident on the test sample, is reduced in transmitting through it and is given by the formula:

$$R = D + 10log_{10}$$
 -..... in decibels

Where

S is the area of the sample

A is the total absorption in the receiving room

#### both dimensions being in consistent units

The Sound Reduction Index is an expression of the laboratory sound transmission performance of a particular element or construction. It is a function of the mass, thickness, sealing method of mounting etc.and is independent of the overall area of the sample.

However, when an example of this construction is installed on site, the sound insulation obtained will depend upon its surface area, as well as the absorption in the receiving room. The larger the area the greater the sound energy transmitted. Also, the overall sound insulation is affected by the sound transmission through other building elements, some of which may have an inferior performance to the sample tested. In practice, therefore, the potential sound reduction index of a construction is not fully realised on site. Furthermore, the sound reduction index of a particular sample of that construction can only be measured accurately in a laboratory, because only under such controlled conditions can the sound transmission path be limited to the sample under test.

 $R_{\rm w}$ , C and  $C_{\rm tr}$  have been calculated in accordance with the relevant section of BS EN ISO 717-1 :1997 from the results of laboratory tests carried out in accordance with BS EN ISO 140-3 : 1995.

### **Appendix 2**

### Measurement Uncertainty BS EN ISO 140-3:1995 - TP15

The following values of uncertainty are based on a standard uncertainty multiplied by a coverage factor of k = 2, which provides a level of confidence of approximately 95%.

Frequency, Hz	Uncertainty, ± dB
100	2.6
125	2.4
160	2.1
200	2.1
250	1.5
315	1.5
400	1.2
500	1.2
800	1.0
1000	1.0
1250	1.0
1600	1.0
2000	1.0
2500	1.0
3150	1.0



### Sound Research Laboratories Limited Registered Address:

Holbrook House Little Waldingfield Sudbury Suffolk CO10 0TH

Registered Number: 907694 England

Tel: 01787 247595 Fax: 01787 248420

Website: <a href="www.soundresearch.co.uk">www.soundresearch.co.uk</a></a>
<a href="en-ex-align: en-ex-align: en-ex-align: graph;">e.mail: srl@soundresearch.co.uk</a>

#### SRL offers services in:

Acoustics
Laboratory and Site Testing
Fire
BREEAM
Air Tightness

SRL's Laboratory is accredited for testing under UKAS Number 0444

Member of the Association of Noise Consultants Investors in People Accreditation Robust Details Appointed Inspectors Notified Body Under Noise Directive 2000/14/EC

**London Office:** 

70 Cowcross Street

London EC1M 6EJ

Tel: 0207 251 3585

Fax: 0207 336 8880

**Altrincham Office:** 

Lynnfield House Church Street

Altrincham, Cheshire WA14 4DZ

Tel: 0161 929 5585

Fax: 0161 929 5582

Wessex Office:

Hartham Park Corsham

Wiltshire, SN13 0RP

Tel: 01249 700205

#### **Dubai Office (representative):**

Sound Research Laboratories Consulting FZC P.O. Box 10559 Rakfz, RAK, UAE

Tel: 00971 4 3470047 Fax 00971 4 3470824

